
Provides guidance on how to locate and review Space Verification reporting for your responsible spaces.


· · ·

1 Click the 1 _, button on the _, , , , , , 1 , 1 & ___ pane



On the _____ report

/ requests using available fields.





No other travester property

SPACE DATA STEWARDS / ADMINISTRATORS

SPACE VALIDATION

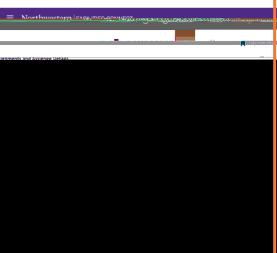
VERIFICATION REPORTING

. . . 🛶 .:

Scroll to the right on the report to locate time verification information:

- 3
- 3
- 3

included in this report for real-







SPACE VALIDATION

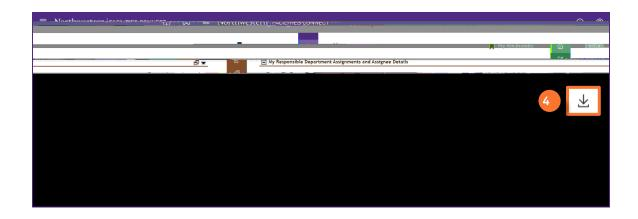
VERIFICATION REPORTING

- . -

To

To export data from the report to the report

Click on the button located above the Data Field Headers.



& _ , _

Sorting and filtering applied in Facilities Connect will be preserved in the data export.

4 Use to organize, analyze, and track verification data as desired

